

January 27, 2021

Market Outlook

Indian markets are likely to open with a flat to positive bias tracking mixed global cues despite worries regarding surging Coronavirus cases, delay in vaccine shipments and rising US-China trade tensions.

Markets Yesterday

- Domestic markets were closed on Tuesday for Republic Day.
 Markets ended lower on Monday tracking IT, auto and select index heavyweights
- US markets ended lower amid uncertainty over additional stimulus and quarterly earnings of companies

Key Developments

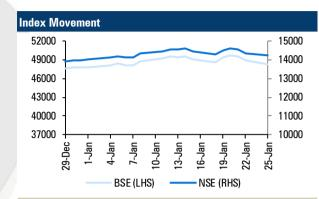
- Axis Bank's advances for Q3FY21 are expected to be ₹ 610652 crore (up 11% YoY). Deposits are expected to rise 15% YoY with stable CASA at 44%. NII is expected to post 15% YoY growth to ₹ 7402 crore, with NIMs stable at 3.6%. Costs for the quarter are likely to inch up with increased business activity but prudent cost management and closure of international subsidiaries would limit cost uptick. Credit cost is expected to be at 50 bps. Restructuring may be at ~1.5-2% mark while overall asset quality is expected to remain steady sequentially, partly helped by standstill asset classification norms. PAT is estimated at ₹ 2556 crore
- Public sector banks may require up to ₹ 43,000-crore capital during FY22 not only for growth but also to replace additional Tier I (AT-I) bonds where a call option would fall due, according to credit rating agency ICRA. If the banks can raise a part of the ₹ 43,000-crore capital through AT-Is and market sources, it could reduce the government's recapitalisation burden for the coming fiscal

Nifty Heat Map									
Grasim Ind	1,070 6.5%	UPL	588 3.7%	Cipla	837 3.5%	Hero Moto	3,475 3.0%	Axis Bank	658 2.2%
Sun Pharma	586 1.9%	Bajaj Auto	4,169 1.9%	JSW Steel	382 1.9%	Bajaj Finserv	9,199 1.4%	HDFC Bank	1,463 1.3%
Dr Reddy	5,082 0.9%	ICICI Bank	538 0.8%	Tata Steel	652 0.8%	Divis Lab	3,569 0.7%	Bharti Airtel	581 0.7%
Titan	1,500 0.6%	Hindalco	240 0.5%	Britannia	3,614 0.2%	SBI Life	863 0.0%	L&T	1,361 -0.1%
TCS	3,291 -0.4%	HUL	2,400 -0.4%	M&M	795 -0.5%	GAIL	133 -0.8%	Maruti	7,982 -0.8%
TechM	972 -0.9%	NTPC	93 -0.9%	SBI	281 -1.0%	Nestle	17,415 -1.0%	Coal India	132 -1.0%
HDFC Life	680 -1.0%	Infosys	1,325 -1.2%	Bajaj Finance	4,909 -1.3%	ITC	208 -1.4%	HDFC Ltd	2,551 -1.5%
ONGC	91 -1.5%	Wipro	437 -1.7%	Kotak Bank	1,794 -1.8%	Shree Cement	23,225 -2.0%	Power Grid	190 -2.1%
BPCL	387 -2.2%	Adani Ports	524 -2.3%	IOC	93 -2.4%	Ultratech	5,368 -3.0%	Asian Paints	2,514 -3.2%
Eicher	2,870 -3.5%	Tata Motors	279 -3.5%	HCl Tech	948 -3.9%	Indusind Bank	849 -4.9%	Reliance Ind.	1,941 -5.3%

Today's Highlights

Results: Axis Bank, HUL, United Spirits, Marico, Quess Corp, Digvijay Cement, Jyothy Lab

Events: Japan retail sales



	Close	Previous	Chg (%)	MTD(%)	YTD(%)	P/E (1yrfwd)
Sensex	48,348	48,879	-1.1	1.2	1.2	31.6
Nifty	14,239	14,372	-0.9	1.8	1.8	31.0

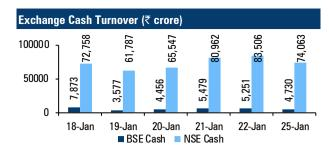
Institutional Activity						
	CY19	CY20	YTD CY21	Yesterday	Last 5 Days	
FII (₹ cr)	40,893	64,379	20,312	-765	4,176	
DII (₹ cr)	44,478	-28,544	-16,147	-388	-3,436	

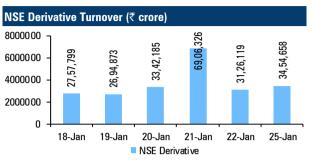
World Indices – Monthly performance						
Kospi	Nikkei	Nasdaq	Shanghai	NSE		
3,161	28,680	13,626	3,566	14,239		
12.6%	7.6%	6.4%	5.0%	3.6%		
BSE	Dow Jones	U.K.	Germany	France		
48,348	30,937	6,654	13,871	5,524		
2.9%	2.4%	2.3%	2.1%	0.0%		

Markets Today (Currency, ADRs updated till yesterday)								
Close	Previous	Chng (%)	MTD(%)	YTD(%)				
49,143	49,140	0.0	-2.0	-2.0				
66,535	66,642	-0.2	-2.3	-2.3				
56.0	55.9	0.2	8.1	8.1				
8,007	7,966	0.5	3.3	3.3				
73.0	72.9	0.0	0.2	0.2				
1.2	1.2	0.0	-0.5	-0.5				
103.7	103.8	-0.1	-0.4	-0.4				
72.8	73.7	-1.2	0.7	0.7				
14.9	14.8	0.5	0.1	0.1				
18.5	18.6	-0.5	46.4	46.4				
17.9	17.9	-0.4	5.3	5.3				
68.6	69.3	-1.1	-3.8	-3.8				
6.5	6.4	0.6	14.7	14.7				
	Close 49,143 66,535 56.0 8,007 73.0 1.2 103.7 72.8 14.9 18.5 17.9 68.6	Close Previous 49,143 49,140 66,535 66,642 56.0 55.9 8,007 7,966 73.0 72.9 1.2 1.2 103.7 103.8 72.8 73.7 14.9 14.8 18.5 18.6 17.9 17.9 68.6 69.3	Close Previous Chng (%) 49,143 49,140 0.0 66,535 66,642 -0.2 56.0 55.9 0.2 8,007 7,966 0.5 73.0 72.9 0.0 1.2 1.2 0.0 103.7 103.8 -0.1 72.8 73.7 -1.2 14.9 14.8 0.5 18.5 18.6 -0.5 17.9 17.9 -0.4 68.6 69.3 -1.1	Close Previous Chng (%) MTD(%) 49,143 49,140 0.0 -2.0 66,535 66,642 -0.2 -2.3 56.0 55.9 0.2 8.1 8,007 7,966 0.5 3.3 73.0 72.9 0.0 0.2 1.2 1.2 0.0 -0.5 103.7 103.8 -0.1 -0.4 72.8 73.7 -1.2 0.7 14.9 14.8 0.5 0.1 18.5 18.6 -0.5 46.4 17.9 17.9 -0.4 5.3 68.6 69.3 -1.1 -3.8				

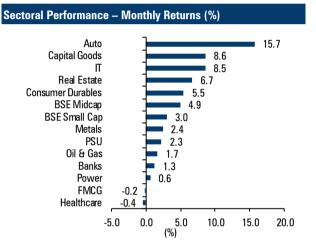


Key Economic Indicator	Period	Latest	Prior Values
RBI Cash Reserve Ratio	N/A	3.00%	3.00%
RBI Repo Rate	N/A	4.00%	4.00%
RBI Reverse Repo Rate	N/A	3.35%	3.35%
CPI YY	Dec	4.59%	6.93%
Current Account Balance	0.2	15.5bln \$	19.8bln \$
Exports - USD	Dec	26.9 bln\$	23.5 bln\$
FX Reserves, USD Final	Dec	585 bln\$	575 bln\$
GDP Quarterly yy	Q2	-7.50%	-23.90%
GDP Annual	FY20	4.20%	6.10%
Imports - USD	Dec	42.6 bln \$	33.4 bln \$
Industrial Output yy	Nov	-1.90%	3.60%
Manufacturing Output	Nov	-1.70%	3.50%
Trade Deficit Govt - USD	Dec	-15.7bln \$	-9.9bln \$
WPI Food yy	Dec	-1.11%	3.94%
WPI Fuel yy	Dec	-8.72%	-9.87%
WPI Inflation yy	Dec	1.22%	1.55%
WPI Manuf Inflation yy	Dec	4.24%	2.97%





Corporate Action Tracker							
Security name	Action	Ex Date	Record Date	Status	Price (₹)		
IIFL Securities	Buyback			Ongoing	54.00		
ABFRL	Rights Issue			Ongoing			
Gail India	Buyback	27-Jan-21	28-Jan-21				
Gail India	Dividend	27-Jan-21	28-Jan-21		2.50		
Havells India	Dividend	28-Jan-21	29-Jan-21		3.00		
Zensar Technologies	Dividend	29-Jan-21	01-Feb-21		1.20		



Company/ Industry	News	View	Impact
Navin Fluorine	Navin Fluorine reported topline growth of 19% YoY to ₹ 309 crore against our expectations of ₹ 305 crore. The growth was led by CRAMS and speciality chemical segments. Gross margins for the quarter declined 342 bps YoY to 53.9%, leading to lower than anticipated EBITDA for the quarter. EBITDA grew 23% YoY to ₹ 80.5 crore against our expectations of ₹ 90.5 crore. OPM for the quarter remained at 26% (up 90 bps YoY). PAT was up 30% YoY to ₹ 58.9 crore against our estimate of ₹ 66.8 crore	estimates. However, on the operational front, despite the contribution from value added segments being higher, gross margins fell. We believe this is a key surprise. We expect the same to normalise from next quarter owing to lag impact of passing on higher fluorspar prices	\Leftrightarrow



Larsen & Toubro (L&T)	L&T's adjusted standalone revenues (ex- E&A business) for the quarter de-grew 1.3% YoY to ₹ 19619.8 crore vs. our estimate of ₹ 19984.8 crore due to job mix and site productivity, though execution improved sequentially due to higher work force mobilisation and supply chain normalisation. On a consolidated basis, adjusted revenues from continuing operations declined 1.8% to ₹ 35596.3 crore YoY. Standalone EBITDA margins improved 210 bps to 9.5% (vs. our estimate of 8.0%) YoY led by control on operating expenses, job mix and better performance in others segments. While on a consolidated basis, EBITDA margins came in at 10.5% (vs. 11.1% in Q3FY20)	on the operational front. It reported strong order inflows while execution is seeing traction amid higher work force mobilisation and supply chain normalisation that could improve further over the next few months. Also, better collections would further help improve working capital situation while cash proceeds from E&A have provided much needed liquidity comfort and ability to reduce debt further strengthen its balance sheet	
Indian Automobil e Sector	The government has proposed introduction of green tax on transport vehicles (buses, taxis, trucks) older than eight years in the range of 10-25% of the applicable road tax. For personal vehicles, green tax is proposed for vehicles older than 15 years. This green tax could be higher (50% of road tax) for vehicles in the high polluted cities. approval is now pending for the proposal from state governments given road tax is a state subject, post which it is expected to be notified in due course of time. The government has also notified scrapping of government owned vehicles (including PSU owned) older than 15 years with effect from April 1, 2022	pollution and will promote sale of less polluting BS-VI compliant vehicles. However, it is difficult to quantify the additional demand that it is bound to generate. The potential beneficiaries of the above move will be the entire commercial vehicle value chain. Our preferred pick will be Ashok Leyland in the auto OEM space, MM Forging in the auto ancillary space, JK Tyre in the tyre space and Phillips Carbon Black in the tyre ancillary space. We, however, await the larger scrappage policy	
Container Corporatio n of India	As per media sources (Businessline), in a bid to speed up the privatisation of Concor, the Union Cabinet is likely to take up a new land licensing fee policy for Indian Railways. After the Cabinet nod, an expression of interest (EoI) for the privatisation of the company will be floated within 10 days	less than 3% (compared to current contested rate of 6%) and a lease period of 35 years, compared to five years currently. The strategic sale of 30.8% of	
Gail India	As per media reports, Gail is planning to launch an InvIT of its two gas pipelines Dahej to Dabhol and Dabhol to Bengaluru. The company is likely to sell 15-20% stake initially	in the right direction. However, the valuations will decide how much value is	\Leftrightarrow

Key developments (Continued...)

- United Spirits' Q3FY21 volumes are expected to de-grow 3% YoY to 21 million cases. We expect 3% degrowth in net revenues to ₹ 2502 crore, mainly due to presence of higher on premise trade and festive related sales (marriage season) in the base quarter. Hence, due to negative operating leverage, EBITDA margin is expected to contract 222 bps to 14.2%, leading to absolute EBITDA de-growth of 16% to ₹ 355 crore. Subsequently, PAT is expected to de-grow 26% to ₹ 192 crore
- Bank of Baroda is expected to post loan growth at 6% YoY to ₹ 693732 crore while deposits growth ~10% for the quarter. CASA ratio is estimated to increase around 40-60 bps QoQ to 40.4%. NIMs should be sustained at 3.15% while C/l is expected to show some spike. On the asset quality front, quantum of restructuring would be key to be monitored while GNPA may remain flat due to standstill asset classification norms. Credit cost for the quarter is expected to decline sequentially but remain elevated ~30 to 40 bps. PAT is expected to come in at ₹ 1757 crore for Q3FY21E
- Kotak Mahindra Bank reported steady NII growth of 16.8% YoY as NIM improved 6 bps QoQ to 4.58%. C/l ratio declined ~790 bps YoY but was up ~380 bps QoQ to 42.3% as business activity increased. The bank in Q3FY21 made provisions worth ₹ 599 crore, up 62% QoQ, as it made Covid related provisions worth ₹ 722 crore (on consolidated basis). PAT was up 18.2% YoY to ₹ 1853 crore. Proforma based GNPA increased 54 bps QoQ to 3.24% while net NPA jumped 50 bps to 1.24%. Loan book expanded 4.5% QoQ aided by increased traction in various segments. Deposit growth also remained healthy at 10.8% YoY to ₹ 265304 crore, led by 21.5% YoY rise in CASA
- Chennai Petroleum's operating revenue fell 4.2% YoY to ₹ 11458.3 crore during Q3FY21. Crude throughput was 2.22 MMT while GRMs were at US\$ 4.1/bbl compared to US\$ 8.3/bbl in Q2FY21. The company reported net loss of ₹ 556.4 crore
- Lupin has received USFDA approval for the generic version of Renvela (Sevelamer Carbonate) 800 mg tablets in US. The drug, indicated for serum phosphorus control in dialysis patients with chronic kidney disease, had an estimated annual US sales of US\$348 million as per IQVIA MAT September 2020
- Cadila Healthcare has announced positive phase 2b results for Desidustat in treating hypoxia in hospitalized Covid-19 patients in Mexico. The trial data shows the potential of Desidustat in helping prevent acute respiratory distress syndrome (ARDS)
- Promoters of Adani Ports (hold 63.7% of the company) have further reduced their pledged shares by 8.5% to remaining pledge of 15.5% of the total share capital
- Adani Ports is looking to raise \$500 million through an overseas bond issue, its second such offering to global investors in a span of six months. The company is raising funds on the back of heightened liquidity in global markets
- PNC Infratech has received letter of award (LoA) for EPC projects of rural water supply in Uttar Pradesh from the State Water Supply & Sanitation Mission, Namami Gange & Rural Water Supply Department in joint venture with SPML Infra. PNC Infratech's share in the JV is 95%. Approximate aggregate value of the above projects is ₹ 2475 crore
- According to Gartner global IT spending will rise 6.2%YoY to US\$3.9 trillion in 2021 led by 8.8% growth in enterprise software and 8% growth in devices. Global IT spending on remote work will increase 4.9% YoY to US\$332.9 billion in 2021. Gartner expects business will be forced to accelerate digital business transformation plans by at least five years. Digital business represents cloud computing, core application, automation, security and customer experience
- Affle has acquired Discover Tech Ltd for US\$1.15 million (₹ 8 crore) and maximum success fee (Incremental contingent consideration) is US\$3.37 million to be paid over a period of maximum four year. Discover Tech is an Out of Box Experience (OOBE) mobile device marketing platform providing consumer touchpoint in the mobile device lifecycle through Initial Device Customization (dynamic app discovery and recommendation at initial boot or reset of a device, welcome wizards, etc.) through its platform integrations with Original Equipment Manufacturers (OEMs) and Mobile Network Operators (MNOs)
- The Central Bank of the UAE has imposed a financial sanction of ~₹ 13.56 crore on Bank of Baroda's GCC
 Operations in Dubai for deficiencies in compliance of AML and Sanctions Compliance Framework as of
 December 31, 2019. The bank is engaged with the relevant stakeholders and is exploring all necessary options
 available to get the aforesaid financial sanctions lifted, as per Bloomberg
- As per media sources, the Karnataka High Court has rejected a Mysore Minerals (MML) plea to add a counterclaim of about ₹ 1,172.79 crore to a petition of JSW Steel, which is seeking a refund of about ₹ 272 crore from MML
- Inox Leisure commenced commercial operations of four new screens leading to a total 641 screens at 151 multiplexes
- As reported in Mint, multiplex chains are planning to increase their presence in South India with likely addition
 of ~600 screens in five southern states over next five years
- As per BSE filing, Hindustan Zinc's Chief Financial Officer (CFO) Swayam Saurabh Chief Financial Officer (has resigned from the services of the Company, to pursue a career outside the Group



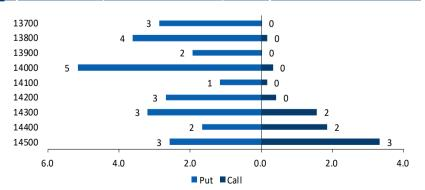
• Wipro Ltd has appointed Douglas Silva as Country Head for Brazil. Prior to joining Wipro, Mr Douglas was the Head of Financial Services Industry in Latin America and Enterprise Sales Director for Brazil for Amazon Web Services (AWS). Mr Douglas has also held senior positions with SAP, Capgemini and TCS during his career

Nifty Daily Chart



Pivot Points						
Index/Stocks	Trend	Close	S 1	S2	R1	R2
SENSEX	Negative	48347.6	47995	47641	48983	49617
Nifty 50	Negative	14238.9	14141	14044	14413	14589
ACC Ltd	Positive	1663.2	1638	1614	1706	1750
Axis Bank Ltd	Neutral	658.4	642	626	671	684
HDFC BANK LTD	Positive	1462.9	1451	1440	1477	1492
SBI	Negative	281.0	276	271	287	293
HERO MOTOCORP LT	Positive	3475.0	3382	3288	3545	3614
MOTHERSON SUMI	Negative	152.6	149	145	158	163
Tata Motors	Negative	279.2	271	263	293	307
M&M FIN SERVICES	Positive	178.1	175	170	184	190
BAJAJ AUTO LTD	Positive	4169.0	4082	3996	4232	4296
TCS	Positive	3291.3	3266	3242	3327	3364
INDIAN OIL CORP	Neutral	93.5	93	91	97	99
CIPLA LTD	Positive	836.8	811	785	860	883
PIDILITE INDS	Neutral	1765.5	1744	1724	1782	1800
Reliance Industries	Negative	1941.0	1903	1866	2006	2072
BHARTI AIRTEL	Neutral	580.8	570	561	588	597
DR REDDY'S LABS	Neutral	5082.4	4986	4889	5154	5225

Nifty Call - Put Strike (Number of shares in lakh) - January, 2021



Technical Outlook

Equity benchmarks started the truncated week on a subdued note as index extended breather over third consecutive session. The Nifty settled the Monday's session at 14239, down 133 points or 0.9%. In the coming session, Nifty future is likely to open on a negative note tracking weak global cues. We expect index to extend the breather amid stock specific action. Hence, use intraday pullback towards 14230-14255 in Nifty January future for creating short position for target of 14142

We believe, the prolonged breather from here on would make market healthy ahead of key major event of Union Budget and eventually help index to form strong higher base formation around 14000, as we do not expect index to breach the strong support zone of 14000-13800. Meanwhile, stock specific activity would continue amid elevated volatility as we proceed the Q3FY21 earning season. Hence, any dip from here on should be capitalized as incremental buying opportunity as we expect Nifty to head towards 14900 in coming month.

CNX Nifty Technical Picture					
Nifty 50	Intraday	Short Term			
Trend	Range Bound	Range Bound			
Support	14140-14080	14200			
Resistance	14250-14310	14900			
20 day EMA	0	14259.0			
200 day EMA	0	12150.0			

Advances/Declines					
	Advances	Declines	Unchanged		
BSE	901	2076	153		
NSF	501	1451	70		

BSE 901 2076 153 NSE 501 1451 70 Daily Technical Calls

Daily Technical Calls

- 1. Buy Cipla in the range of 836.00-839.00
- 2. Sell Coal India in the range of 131.50-132.50

All recommendations of January Future

See Momentum Pick for more details

ntraday Derivative S	Strategy
i) Sun Pharmace	uticals
Buy SUNPHA JAN	l Fut at ₹587.00-588.00
CMP: 587.5	
Target 1: 593.9	Target 2: 603.6
Stop Loss: 581.1	
ii) IndusInd Bank	
Sell INDBA JAN F	ut at ₹851.00-853.00
CMP: 851.5	
Target 1:840.8	Target 2: 823.9

See Derivatives view for more details



	9 = 0										***
Results	/Events Calen	dar								_	
11	January Monday	12	January Tuesday	13	January Wednesday	14	January Thursday	15	January Friday	16	January Saturday
JP Current Account Tata Elxsi,IN CPI YoY Filatex IN Industrial Production IN Manufacturing Output(MoM		Wipro, Infosys,CESC GTPL Hathway,5 Paisa CH Imports,CH Exports		IN WPI Inflation US Initial Jobless Claims IN WPI Manufacturing Inflation IN WPI Food, IN WPI Fuel IN M3 Money Supply		HCL Tech,Shoppers Stop PVR,US Retail Sales CH FDI, US Industrial Prod. US PPI (MoM) EU Trade Balance		HDFC Bank CH GDP QoQ			
18 Mindtree, F India Mart	January Monday Rallis ;, Majesco	Alembic F CEAT,Tat Vardhmar	January Tuesday Toubro Infotech Pharma ta Metaliks In Special Steel Immunication	Philips Co HDFC AM Sagar Co	January Wednesday ance,Bajaj Finserv arbon ,Havells Ind MC,Synegene,Newger ment,Hind Zinc Sterlite Tech.	Bajaj Aut Zensar,A Kajaria C	January Thursday Cyient,Biocon o,Saregama India sian Paints,Bandhan eramics,JK Tyre,MCX padcast,CPCL,IEX	HDFC Lif Swaraj E	January Friday el,Crompton Greaves e,Oberoi Realty ngines an,Symphony Ltd.	Supreme Mahindra Supreme Polycab II UltraTech	Lifespace Ind. ndia
25 Navin fluo Larsen &T India Cem APL Apoll	&Toubro CH Industrial Profit Digvijay Cement,HUL		28 January Thursday M&M Fin.,Action Const.,Lupin Bharat Elect.,Maruti Suzuki,Coforge KEC Int.,Engineers India,Teamlease Laurus Labs,United Breweries,Eclerx Sudarshan Chem.,Pidilite Ind. 29 Friday Mahindra Log.,Shankara Build. Dr.Reddy's,Atul Ltd.,Taj GVK Sun Pharma,Persistent,Accelya Cipla,Dabur,Exide Ind.,Grindwell Tata Motors, PNC Infra,Tech Mah			30 January Saturday Dwarikesh Sugar,Anup Eng Hester Bio,Titagarh Wagon: Shree Cement,Amber Ent. Relaxo					
Castrol,Zy EU Manuf US Unem	February Monday erolac,Mastek vdus Wellness facturing PMI ployment Rate acturing PMI	Nocil,Siya Mangalan Escorts,D	hampur Sugar	Transpor Thermax	t Corporation PNC Infratech Cooker,KPR Mill	Wabco India,Matrimony		SKF US Unem	February Friday o Chemical ployment Rate Balance	JK Cemer BHEL DLINK Inc	February Saturday nt,Divi's Lab dia
08	February Monday	09	February Tuesday	10	February Wednesday	11 Bosch	February Thursday	12	February Friday	13 Amara Ra	February Saturday
	ABFRL,Torrent Pharma Globus Spirits Indoco, Mahanagar Gas Endurance Tech,Firstsource Aster DM,TCI Express Firstsource,Berger Paints HEG		TTK Prestige Titan		DUSCII		Info Edge, Morpen Labs		Amara Raja Batteries		

Major E	Economic Events this We	ek			
Date	Event	Country	Period	Actual	Expected
26-Jan	Unemployment Rate	UK	Nov	5.0%	5.1%
26-Jan	CB Consumer Confidence	US	Jan	89.3	89.0
Date	Event	Country	Period	Expected	Previous
27-Jan	Chinese Industrial Profit	CH	Dec	-	15.5%
27-Jan	M3 Money Supply	IN	Jan	-	12.5%
27-Jan	Crude Oil Inventories	US	Jan	-1.167M	4.351M
27-Jan	Retail Sales	JP	Dec	-0.4%	0.6%
28-Jan	Consumer Confidence	EU	Jan	-	-15.5
28-Jan	GDP QoQ	US	Dec	4.0%	33.4%
28-Jan	Initial Jobless Claims	US	Dec	878k	900k
28-Jan	New Home Sales	US	Dec	1.5%	-11.0%
28-Jan	Unemployment Rate	JP	Jan	3.0%	2.9%
29-Jan	Federal Fiscal Deficit	IN	Jan	-	10,755.0B
29-Jan	Deposit Growth	IN	Jan	-	6.7%
29-Jan	FX, Reserves	IN	Jan	-	11.5%
29-Jan	GDP Annual	IN	Jan	-	4.2%
29-Jan	Infrastructure Output	IN	Jan	-	-2.6%

Company Crore	Revenue Q3FY21E	٠, ,		EBITDA Q3FY21E	Chg(%) YoY	QoQ	PAT Q3FY21E	Chg(%) YoY	QoQ
Axis Bank	7,402.8	14.7	1.0	6,361.8	10.8	-7.8	2,448.3	39.3	45.5
Hindustan Unilever	11,322.3	15.4	-1.0	2,748.8	12.4	-4.2	1,913.7	18.4	-4.7
Marico Limited	2,037.7	11.7	2.4	410.6	10.1	5.6	331.9	20.3	21.6
United Spirits	2,501.6	-3.1	16.6	355.2	-16.2	31.7	192.4	-25.6	49.7
Bank of Baroda	7,724.2	8.3	2.9	5,404.0	9.0	-2.7	1,958.7	NA	16.7

Recent Releases	
Date	Report
January 26,2021	Result Update-Crompton Greaves Consumer Electricals
January 25,2021	Result Update-DCB Bank.
January 25,2021	Budget Preview 2021-22E
January 25,2021	Result Update-Ultratech Cement
January 25,2021	Result Update-JSW Steel.





Pankaj Pandey

Head – Research pankaj.pandey@icicisecurities.com

ICICI Direct Research Desk,
ICICI Securities Limited,
1st Floor, Akruti Trade Centre,
Road No 7, MIDC
Andheri (East)
Mumbai – 400 093
research@icicidirect.com



Disclaimer

ANALYST CERTIFICATION

I/We, Pankaj Pandey, Research Analysts, authors and the names subscribed to this report, hereby certify that all of the views expressed in this research report accurately reflect our views about the subject issuer(s) or securities. We also certify that no part of our compensation was, is, or will be directly or indirectly related to the specific recommendation(s) or view(s) in this report. It is also confirmed that above mentioned Analysts of this report have not received any compensation from the companies mentioned in the report in the preceding twelve months and do not serve as an officer, director or employee of the companies mentioned in the report.

Terms & conditions and other disclosures:

ICICI Securities Limited (ICICI Securities) is a full-service, integrated investment banking and is, inter alia, engaged in the business of stock brokering and distribution of financial products.
ICICI Securities is Sebi registered stock broker, merchant banker, investment adviser, portfolio manager and Research Analyst. ICICI Securities is registered with Insurance Regulatory Development Authority of India Limited (IRDAI) as a composite corporate agent and with PFRDA as a Point of Presence. ICICI Securities Limited Research Analyst SEBI Registration Number – INHooooooggo. ICICI Securities Limited SEBI Registration is INZ000183631 for stock broker. ICICI Securities is a subsidiary of ICICI Bank which is India's largest private sector bank and has its various subsidiaries engaged in businesses of housing finance, asset management, life insurance, general insurance, venture capital fund management, etc. ("associates"), the details in respect of which are available on www.icicibank.com.

ICICI Securities is one of the leading merchant bankers/underwriters of securities and participate in virtually all securities trading markets in India. We and our associates might have investment banking and other business relationship with a significant percentage of companies covered by our Investment Research Department. ICICI Securities and its analysts, persons reporting to analysts and their relatives from maintaining a financial interest in the securities or derivatives of any companies that the analysts cover.

Recommendation in reports based on technical and derivative analysis centre on studying charts of a stock's price movement, outstanding positions, trading volume etc as opposed to focusing on a company's fundamentals and, as such, may not match with the recommendation in fundamental reports. Investors may visit icicidirect.com to view the Fundamental and Technical Research Reports.

Our proprietary trading and investment businesses may make investment decisions that are inconsistent with the recommendations expressed herein.

ICICI Securities Limited has two independent equity research groups: Institutional Research and Retail Research. This report has been prepared by the Retail Research. The views and opinions expressed in this document may or may not match or may be contrary with the views, estimates, rating, and target price of the Institutional Research

The information and opinions in this report have been prepared by ICICI Securities and are subject to change without any notice. The report and information contained herein is strictly confidential and meant solely for the selected recipient and may not be altered in any way, transmitted to, copied or distributed, in part or in whole, to any other person or to the media or reproduced in any form, without prior written consent of ICICI Securities. While we would endeavour to update the information herein on a reasonable basis, ICICI Securities is under no obligation to update or keep the information current. Also, there may be regulatory, compliance or other reasons that may prevent ICICI Securities from doing so. Non-rated securities indicate that rating on a particular security has been suspended temporarily and such suspension is in compliance with applicable regulations and/or ICICI Securities policies, in circumstances where ICICI Securities might be acting in an advisory capacity to this company, or in certain other circumstances.

This report is based on information obtained from public sources and sources believed to be reliable, but no independent verification has been made nor is its accuracy or completeness quaranteed. This report and disseminated to all the customers simultaneously, not all customers may receive this report at the same time. ICICI Securities will not treat recipients as customers by virtue of their receiving this report. Nothing in this report constitutes investment, legal, accounting and tax advice or a representation that any investment or strategy is suitable or appropriate to your specific circumstances. The securities discussed and opinions expressed in this report may not be suitable for all investors, who must make their own investment decisions, based on their own investment objectives, financial positions and needs of specific recipient. This may not be taken in substitution for the exercise of independent judgment by any recipient. The recipient should independently evaluate the investment risks. The value and return on investment may vary because of changes in interest rates, foreign exchange rates or any other reason. ICICI Securities accepts no liabilities whatsoever for any loss or damage of any kind arising out of the use of this report. Past performance is not necessarily a guide to future performance. Investors are advised to see Risk Disclosure Document to understand the risks associated before investing in the securities markets. Actual results may differ materially from those set forth in projections. Forward-looking statements are not predictions and may be subject to change without notice.

ICICI Securities or its associates might have managed or co-managed public offering of securities for the subject company or might have been mandated by the subject company for any other assignment in the past

ICICI Securities or its associates might have received any compensation from the companies mentioned in the report during the period preceding twelve months from the date of this report for services in respect of managing or co-managing public offerings, corporate finance, investment banking or merchant banking, brokerage services or other advisory service in a merger or specific transaction

ICICI Securities encourages independence in research report preparation and strives to minimize conflict in preparation of research report. ICICI Securities or its associates or its analysts did not receive any compensation or other benefits from the companies mentioned in the report or third party in connection with preparation of the research report. Accordingly, neither ICICI Securities nor Research Analysts and their compensation of the research report. Accordingly, neither ICICI Securities nor Research Analysts and their compensation of the research report. Accordingly, neither ICICI Securities nor Research Analysts and their compensation of the research report. Accordingly, neither ICICI Securities nor Research Analysts and their compensation of the research report. Accordingly, neither ICICI Securities nor Research Analysts and their compensation of the research report. Accordingly, neither ICICI Securities nor Research Analysts and their compensation of the research report. Accordingly, neither ICICI Securities nor Research Analysts and their compensation of the research and the research report. Accordingly, neither ICICI Securities nor Research Resrelatives have any material conflict of interest at the time of publication of this report.

Compensation of our Research Analysts is not based on any specific merchant banking, investment banking or brokerage service transactions.

ICICI Securities or its subsidiaries collectively or Research Analysts or their relatives do not own 1% or more of the equity securities of the Company mentioned in the report as of the last day of the month preceding the publication of the research report.

Since associates of ICICI Securities and ICICI Securities as a entity are engaged in various financial service businesses, they might have financial interests or beneficial ownership in various companies including the subject company/companies mentioned in this report

ICICI Securities may have issued other reports that are inconsistent with and reach different conclusion from the information presented in this report.

Neither the Research Analysts nor ICICI Securities have been engaged in market making activity for the companies mentioned in the report.

We submit that no material disciplinary action has been taken on ICICI Securities by any Regulatory Authority impacting Equity Research Analysis activities.

This report is not directed or intended for distribution to, or use by, any person or entity who is a citizen or resident of or located in any locality, state, country or other jurisdiction, where such distribution, publication, availability or use would be contrary to law, regulation or which would subject ICICI Securities and affiliates to any registration or licensing requirement within such jurisdiction. The securities described herein may or may not be eliqible for sale in all jurisdictions or to certain category of investors. Persons in whose possession this document may come are required to inform themselves of and to observe such restriction.